





Java Technology Goes to the Movies: Java Technology in Next-Generation Optical Disc Formats

Bill Foote Staff Engineer Sun Microsystems, Inc. http://java.sun.com

Erik Moll

System Architect Philips Applied Technologies http://www.philips.com

Session TS-7091

java.sun.com/javaone/sf



Understanding Java[™] Technology in Blu-ray Disc

Java Technology: Quality interactivity for high-def movies

The old DVD format will be replaced by one capable of HDTV, giving better video and audio quality. By itself, this may not be enough for the format to succeed. Java technology gives Blu-ray Disc the competitive advantage of high quality interactivity, based on the proven Java platform. We'll describe the technical essentials for this new format.



Agenda

What's Blu-ray Disc? Why Java Technology on Blu-ray Disc? BD-J's Basis—PBP and DVB-GEM Graphics and UI Security Aspects Application Cache Authoring What's Next?

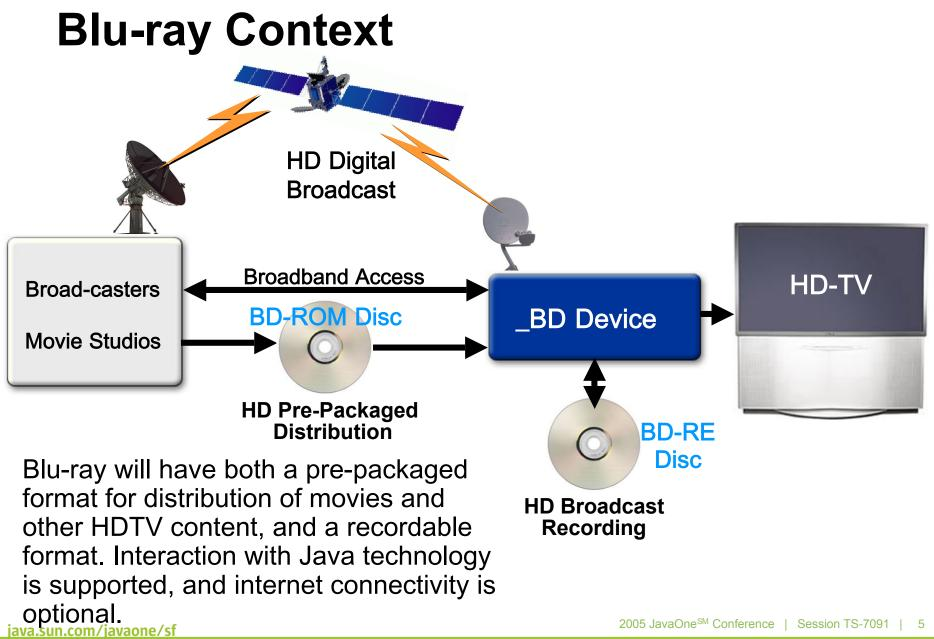


Agenda

What's Blu-ray Disc?

Why Java Technology on Blu-ray Disc? BD-J's Basis—PBP and DVB-GEM Graphics and UI Security Aspects Application Cache Authoring What's Next?

ava0 ne





What Does Blu-ray Provide?

- Blue laser gives more data capacity than legacy DVDs, which use a red laser
 - 25 GB on a single layer and 50 GB on a dual layer disc
 - 40 Mbps bitrate
- High definition 16x9 video, including
 - 1920x1080 at 59.94i, 50i, 24p
 - 1280x720 at 59.94p, 50p, 24p
- High quality audio
 - Dolby 5.1, 7.1, DTS 5.1, including lossless variants
- Java technology interactivity and optional access to Internet



Blu-ray's Competitors

- Legacy DVD
- HD-DVD
 - Less capacity
 - HTML/ECMAscript interactivity (like ATVEF)
- EVD (Chinese)
 - Same capacity as legacy DVD, but more advanced CODECs for some level of HD quality
 - Future uncertain
- Holographic Versatile Disc
 - Being researched
 - Possibly 3.9 terabytes, 1 Gbit/s



Agenda

What's Blu-ray Disc? **Why Java Technology on Blu-ray Disc?** BD-J's Basis—PBP and DVB-GEM Graphics and UI Security Aspects Application Cache Authoring What's Next?

Why Java Technology on Blu-ray Disc?

• HD video is not enough

- Legacy 16x9 DVDs played at 480p look great to most people
 - Need DVI connector or component video
 - DVD Encoding is usually 720 x 480 x 30i or 720 x 576 x 25i
 - Movies are actually 24 frames per second
 - HDTVs can do "reverse 3:2 pulldown" to restore the original 24p video
- S Video or Composite video (RCA jacks) is typical, and worse than DVI or component video
- To succeed, the format needs new features...
 - Services provided via broadband network connection
 - Interactivity with the movie viewing experience



Limitation of DVD Interactivity

- Can't show menus over video
- Programming limited to 32 registers
 - 32 bits/register
- Very weak performance guarantees
 - For example, skipping to a sceen can take 100ms to 3s, depending on player
- Inflexible format
- Limited to standard definition
- No Internet connectivity

Why Java Technology on Blu-ray Disc?

Consumers and studios need more:

- Richer interaction
 - Viewers enticed by a richer interaction experience, which goes beyond the limited menus of DVD-Video
- Special features
 - Studios want to include many special features and games to clearly distinguish titles
 - Studios want to update the viewing experience with fresh content, produced after the disc is sold
- New business models
 - BD should enable new ways of doing business with optical discs in terms of distribution models and making money

Why Java Technology on Blu-ray Disc?

- The Blu-ray Disc Association (BDA) selected Java technology to be used as the platform for their advanced interactive application specification
 - A solid computer language is needed to achieve the desired features in a future proof way
 - Java technology was selected because:
 - Java technology has proven to be a technical sound solution in the mobile domain and in interactive television
 - Java technology offers flexibility in implementing new application features
 - Java technology has proven to work cross-platform in embedded devices
 - Java technology is networked and secure from its basis
- The Java specification for Blu-ray Disc is called BD-J



Application Examples

- Studio-skinned A/V playback control
- Subtitle updates via Internet
- Download of new trailers
- Playing games from disc and on-line
- Digital magazines with graphics, text and A/V content that you can browse at your HD display
- On-line shopping from content authors web sites



Agenda

What's Blu-ray Disc? Why Java Technology on Blu-ray Disc? **BD-J's Basis—PBP and DVB-GEM** Graphics and UI Security Aspects Application Cache Authoring What's Next?



BD-J's Basis—DVB-GEM

- The DVB-GEM specification is the global "common core" of interactive television
 - Multimedia Home Platform (MHP)
 - Cable, Satellite and Terrestrial in Europe, parts of Asia, Australia
 - OpenCable Application Platform (OCAP)
 - US Cable
 - ATSC ACAP and ARIB B.23
 - Terrestrial in US and Japan
- BD-J includes DVB-GEM
 - GEM adds a new "packaged media profile"
 - Eliminates broadcast-specific features, like electronic program guide support
 - Internet connectivity is still optional





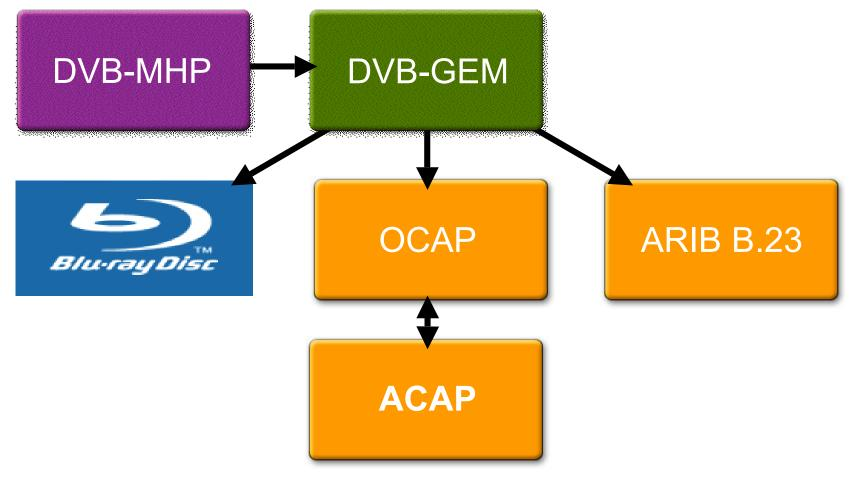


Advanced Television Systems Committee





Relationship of Standards






Why Use GEM?

- It's a good match
 - DVB-GEM defines a Java programming environment for the same usage environment as BD-J and for the same kind of content
 - Movies and other A/V material for the living room
- Re-use of open standards saves costs and time in three ways:
 - Specification effort
 - Implementation effort
 - Test and verification effort
- Interoperability
 - Adopting of DVB-GEM allows interoperability of Java technology content across broadcast and packaged media



GEM Includes Java TV™ API

- GEM includes subset for packaged media
- Includes:
 - javax.tv.xlet lifecycle API
 - Java Media Framework API players (javax.media)
 - Control video size, position
 - Select new media to present
 - Locators
 - Like URLs, they reference media
 - Service model
 - Service context, service selection
 - A service maps to a BD-J Title



Example

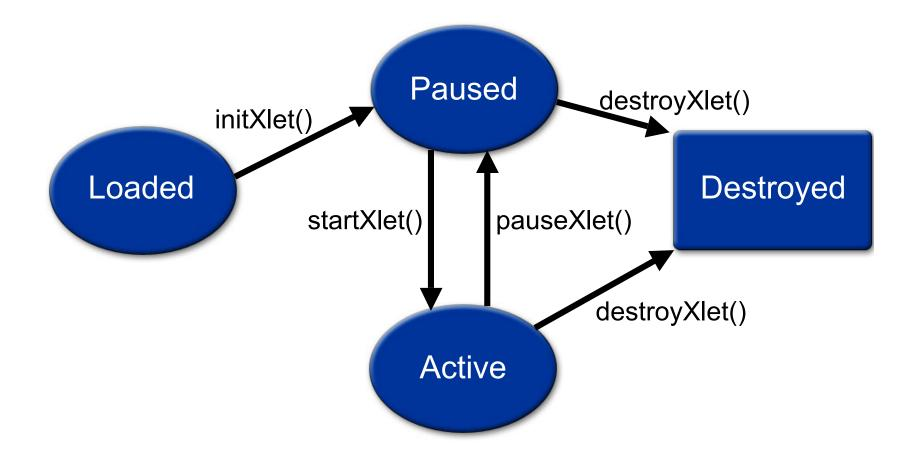
Basic Xlet Lifecycle

GEM/Java TV API define the Xlet as the basic executable entity

Multiple xlets are permitted; each has its own ClassLoader



Xlet State Model



java.sun.com/javaone/sf



Xlet Skeleton

```
public class MyXlet implements javax.tv.xlet.Xlet {
    public void initXlet(javax.tv.xlet.XletContext ctx)
        throws javax.tv.xlet.XletStateChangeException {
    }
    public void startXlet()
        throws javax.tv.xlet.XletStateChangeException {
    public void pauseXlet() {
    public void destroyXlet(boolean unconditional)
        throws javax.tv.xlet.XletStateChangeException {
    }
```

Example

Disc Title Selection vs. Broadcast Service Selection



Example—Title Selection Using Java TV/GEM APIs (Cont.)

import javax.tv.locator.Locator;

- import javax.tv.locator.LocatorFactory;
- import javax.tv.service.Service;
- import javax.tv.service.SIManager
- import javax.tv.service.selection.ServiceContext;
- import javax.tv.service.selection.ServiceContextFactory;

import javax.tv.xlet.XletContext;

• • •

private XletContext xletContext; // Set on xlet startup



Example—Title Selection Using Java TV/GEM APIs (Cont.)

// Switch from "Fargo" to "The Big Lebowski" on disc LocatorFactory fact = LocatorFactory.getInstance(); Locator titleII = fact.createLocator("... title 2 ..."); SIManager mgr = SIManager.createInstance(); Service sII = mgr.getService(titleII); ServiceContextFactory f2 = ServiceContextFactory.getInstance(); ServiceContext sc = getServiceContext(xletContext);

sc.select(sII);



Example—Broadcast Service Selection in OCAP/MHP

// Switch from "ESPN 8" to "LinkTV"
LocatorFactory fact = LocatorFactory.getInstance();
Locator titleII = fact.createLocator("... service 2 ...");
SIManager mgr = SIManager.createInstance();
Service sII = mgr.getService(titleII);
ServiceContextFactory f2 = ServiceContextFactory.getInstance();
ServiceContext sc = getServiceContext(xletContext);

sc.select(sII);

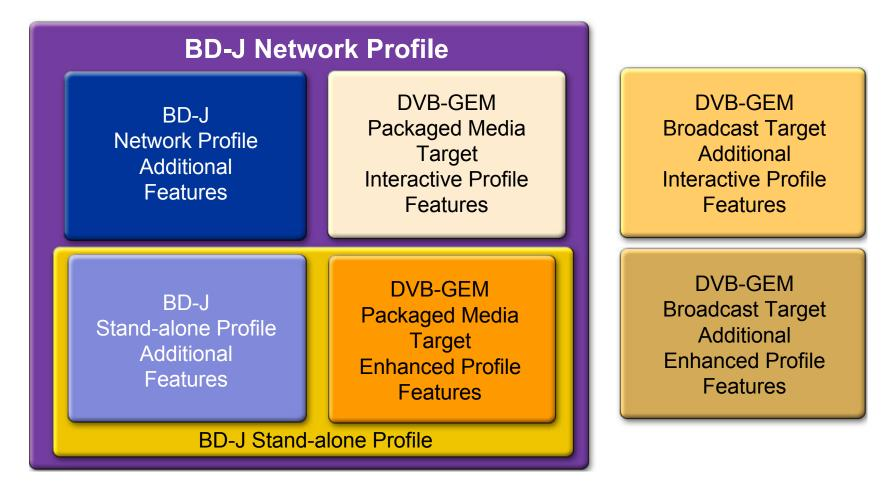


Does an Xlet Survive Service Selection?

- This is defined by GEM
- A table entry determines answer
 - "Service-bound" flag allows survival
 - Xlet must be present in both services to survive
- Details of table layout different for BD, MHP, OCAP



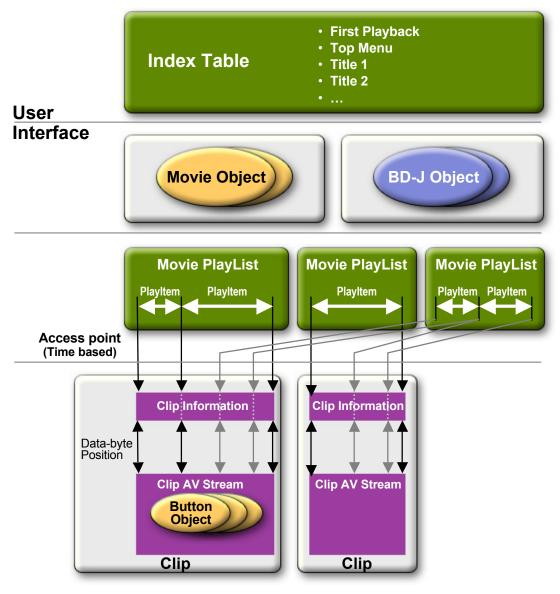
Relation With DVB-GEM Packaged Media



java.sun.com/javaone/sf

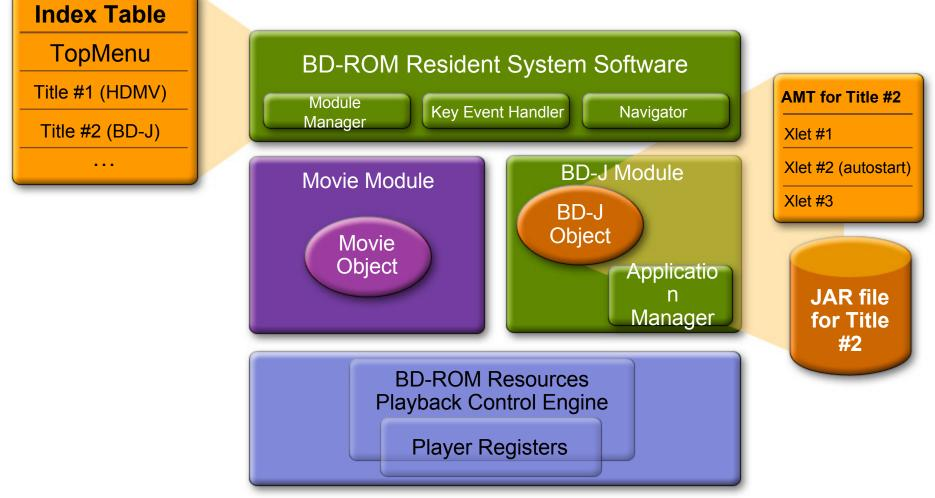


Simplified Structure of BD-ROM





BD-ROM Application Layer Structure





BD-J's Java Platform: Personal Basis Profile™

- GEM requires a Java platform
 - GEM came from MHP, which pre-dates the Java Community Process
 - GEM/MHP is based on dated specifications, but permits implementations based on Personal Basis Profile
 - GEM and MHP are migrating to PBP
- BD-J requires Personal Basis Profile
 - JSR 129



Personal Basis Profile

- Built from the Connected Device Configuration and Foundation Profile
- Includes AWT, but no widgets
- Foundation provides io, lang, weak references, math, net, permissions, code signing, text, util, jar, generic collection framework
- Basis adds AWT (without widgets), beans runtime, xlet lifecycle model, inter-xlet communication (somewhat like RMI)



Agenda

What's Blu-ray Disc? Why Java Technology on Blu-ray Disc? BD-J's Basis—PBP and DVB-GEM **Graphics and UI** Security Aspects Application Cache Authoring

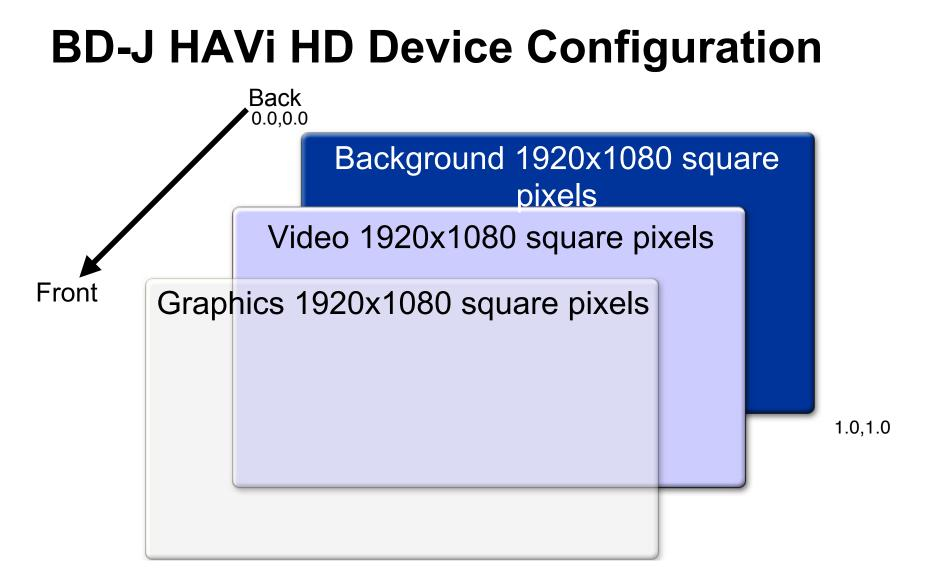
What's Next?



BD-J Graphics and UI

- BD-J includes the HAVi UI device model and widget set
 - Includes a customizable widget set aimed at remote control usage
 - org.havi is from GEM
 - Extended for BD supported resolutions
 - Extended for BD A/V control keys
- BD-J includes new classes for frame accurate animation
 - Accurate synchronization with video frames





Example

Using HAVi Widgets



Example—HAVi Widgets

import java.awt.Container;

import org.havi.ui.HGraphicButton;

import org.havi.ui.event.HActionEvent;

import java.awt.event.ActionEvent;



Example—HAVi Widgets (Cont.)

```
Container cont = ...;
HGraphicButton button = new HGraphicButton(...);
button.addHActionListener(new HActionListener() {
    public void actionPerformed(ActionEvent evt) {
        ...
    }
});
```

```
cont.add(button);
```

. . .



Synchronizing to Video

- "Loose" video sync: Callback
 - Trigger API: org.dvb.dsmcc
 - Implemented by "DSM-CC stream events" in MHP
 - Mapped to on-disc timecodes
- "Tight" video sync: Frame-accurate animation
 - In org.bluray package
 - Based on timecodes (javax.media.Time)

Example

Trigger API

java.sun.com/javaone/sf

2005 JavaOneSM Conference | Session TS-7091 | 39



Example—Trigger API

import org.dvb.dsmcc.ServiceDomain;

import org.dvb.dsmcc.DSMCCObject;

import org.dvb.dsmcc.DSMCCStreamEvent;

import org.dvb.dsmcc.StreamEvent;

import org.dvb.dsmcc.StreamEventListener;



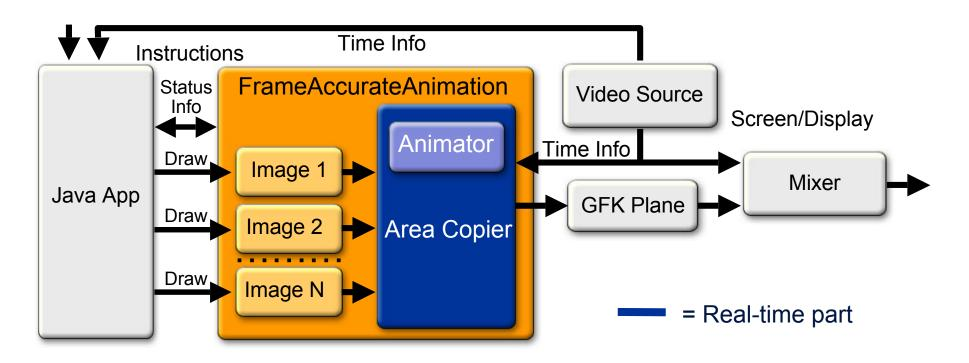
Example—Trigger API

```
ServiceDomain sd = ... get attached service doimain ...;
DSMCCObject dir = sd.getMountPoint();
dir.synchronousLoad();
DSMCCObject obj = new DSMCCObject(dir, "lightweight_triggers");
obj.synchronousLoad();
DSMCCStreamEvent se = new DSMCCStreamEvent(obj);
se.subscribe("the_dude_abides",new StreamEventListener() {
    public void receiveStreamEvent(StreamEvent evt) {
        ...
        }
```



Frame Accurate Animation Model

 AWT Component with sequence of images and start-time displays a new image each frame



Example

Xlet-Synchronized Frame-Accurate Animation



Synchronized Frame-Accurate Animation

private org.bda.SyncFrameAccurateAnimation faa;

```
void animationLoop() {
    int frame = 0;
    for (;;) {
        Graphics g = faa.startDrawing(frame); // can block
        ... draw the contents of the frame, using g;
        faa.finishDrawing(frame++);
    }
```

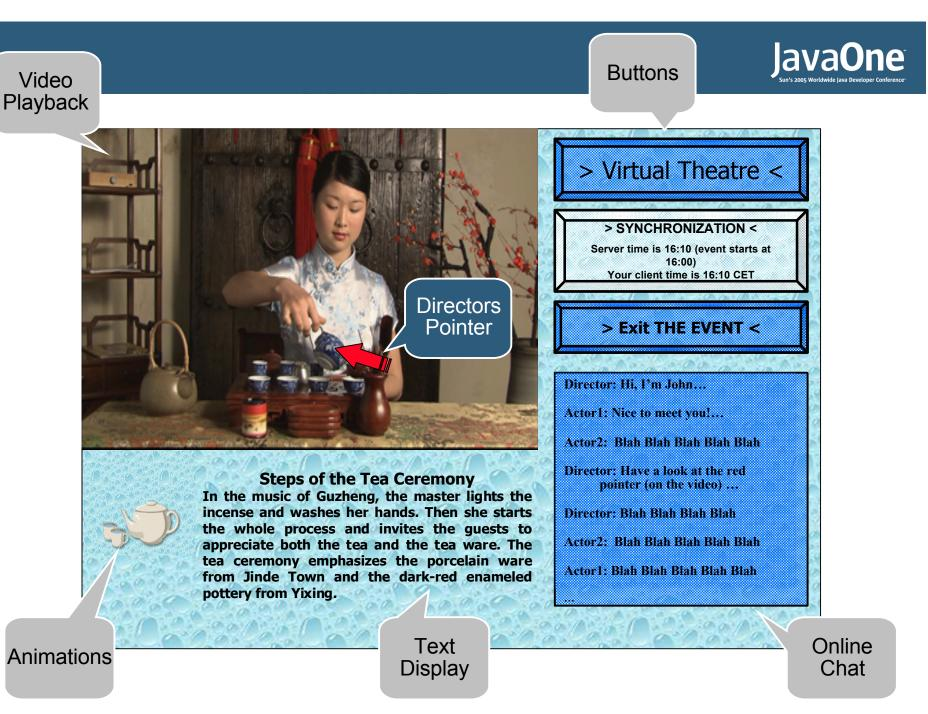
}



Bouncing Balls

Putting It All Together:

Sample Application Screen...





Agenda

What's Blu-ray Disc? Why Java Technology on Blu-ray Disc? BD-J's Basis—PBP and DVB-GEM Graphics and UI **Security Aspects** Application Cache Authoring What's Next?



Security Aspects

- BD-J uses the Java platform security model
 - Signed applications can get more permissions
- Signing is based on JAR file signing
 - Linked with BD copy protection scheme
- Permissions are required for
 - Read/Write access to local storage
 - Using the network connection
 - Title selection of other titles on the BD-ROM disc
 - Control of other running BD-J applications

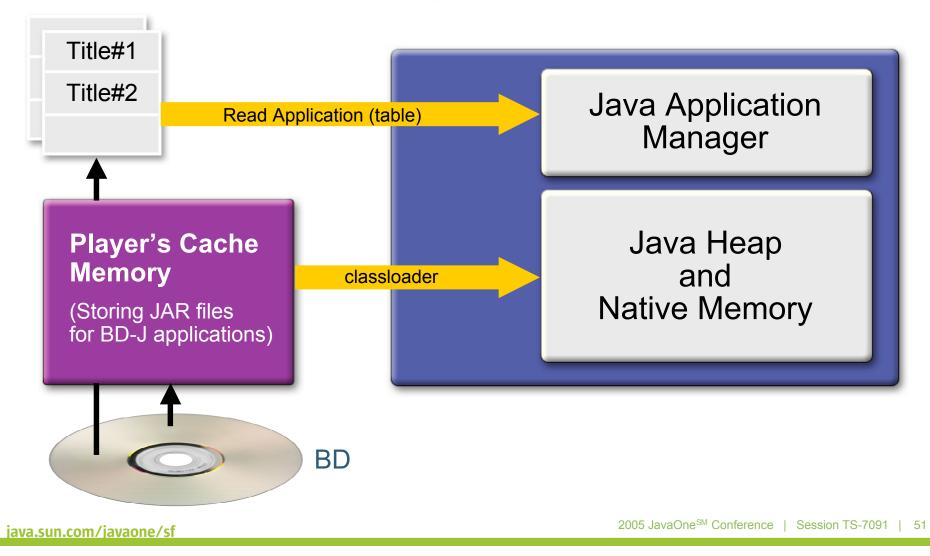


Agenda

What's Blu-ray Disc? Why Java Technology on Blu-ray Disc? BD-J's Basis—PBP and DVB-GEM Graphics and UI Security Aspects **Application Cache** Authoring What's Next?



Application Cache to Guarantee Seamless A/V Playback





Agenda

What's Blu-ray Disc? Why Java Technology on Blu-ray Disc? BD-J's Basis—PBP and DVB-GEM Graphics and UI Security Aspects Application Cache Authoring What's Next?



A Word About Authoring...

- Some content may be written directly in Java programming language
 - For example, video game-like enhancements
- Most content will probably be written with high-level tools
 - APIs are mostly low-level
 - Most discs within a genre are very similar
- Opportunities exist in tool building
 - T-commerce suites
 - Content presentation engine
 - Toolchains built to authoring workflow



Agenda

What's Blu-ray Disc? Why Java Technology on Blu-ray Disc? BD-J's Basis—PBP and DVB-GEM Graphics and UI Security Aspects Application Cache Authoring What's Next?



What's Next?

- We believe BD-J is a great application format that increases the potential of the BD-ROM format specification
- BD-J and Blu-ray have many advantages
 - For example, Java technology interactivity!
- Players should be in stores in 2006



Summary

- Blu-ray Disc is a HDTV replacement for DVD, offering more storage capacity and advanced CODECs
- BD-J is the advanced interactive format for BD-ROM, the pre-packaged Blu-ray Disc format
- BD-J is based on Personal Basis Profile and DVB-GEM
- It is extended with BD specific features, including title selection and frame-accurate animation
- The future of BD-J will be interesting to follow



For More Information

- Blu-ray disc: http://www.blu-raydisc.com
 - See technical info, public specifications
- DVB-DVB-GEM:
 - http://www.dvb.org
 - http://www.mhp.org
 - Official Specs available from from ETSI: http://www.etsi.org
- Personal Basis Profile (PBP):
 - JSR 129 under http://www.jcp.org/





java.sun.com/javaone/sf

2005 JavaOneSM Conference | Session TS-7091 | 59



Submit Session Evaluations for Prizes!

Your opinions are important to Sun

- You can win a \$75.00 gift certificate to the on-site Retail Store by telling Sun what you think!
- Turn in completed forms to enter the daily drawing
- Each evaluation must be turned in the same day as the session presentation
- Five winners will be chosen each day (Sun will send the winners email)
- Drop-off locations: give to the room monitors or use any of the three drop-off stations in the North and South Halls

Note: Winners on Thursday, 6/30, will receive and can redeem certificates via email







Java Technology Goes to the Movies: Java Technology in Next-Generation Optical Disc Formats

Bill Foote Staff Engineer Sun Microsystems, Inc. http://java.sun.com

Erik Moll

System Architect Philips Applied Technologies http://www.philips.com

Session TS-7091